

Client	Quantity
Project	Position

ROC 900

Model: R90/80LA/P Cod: MP01694144002

Technical data

Modularity:	On cabinet with doors
Dimension (mm):	800x900x870
Nr. Wells:	1
Well litres 1:	75
Well dimensions 1 (mm):	600x500x250
Hot water inflow :	1/2"
Cold water inflow:	1/2"
Drain size:	1" 1/2
Net volume (m3):	0,626
Packing dimensions (mm):	880x1026x1109
Gross weight (kg):	45,1
Gross volume (m3):	1,001

Features

Working top:	Made of AISI 304 stainless steel with a thickness of 20/10 mm
Handles:	The brushed aluminum handles allow for a secure and sturdy grip with a ergonomic lines

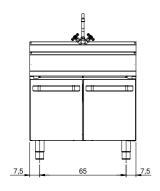
In order to constantly offer the best possible products we reserve the right to make changes on technical specifications without incurring any obligation for equipment previously or subsequently sold.

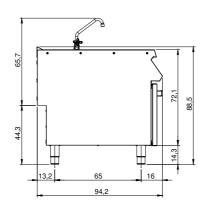


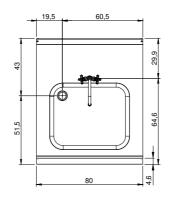
Neutral unit with sink, on cabinet with door

Neutral element with bowl, model on cabinet with doors. Side panels, bottom and back made in stainless steel. Top made in AISI 304 thickness 20/10 designed for flush alignment. Equipped with a stainless steel bowl Dim. 500x400x 250 mm. Mixer tap with swivel spout and knob for hot/cold water made in chrome-plated brass. Pressed door with ergonomic handle. Adjustable feet made in stainless steel.

Technical draw







In order to constantly offer the best possible products we reserve the right to make changes on technical specifications without incurring any obligation for equipment previously or subsequently sold.